WORKING PRINCIPLE OF VIDEO CAMERA

Dr. Sunil Dipak Ghodke Assistant professor Department of Media Studies Mahatma Gandhi Central University, Motihari, Bihar - 845401 Email – <u>snlghodke74@gmail.com</u>

INTRODUCTION

 Camera is an electronic device which helps to capture moving and still images on any storage device.



Types of Video Camera (Technically)

Analogue CameraDigital Camera

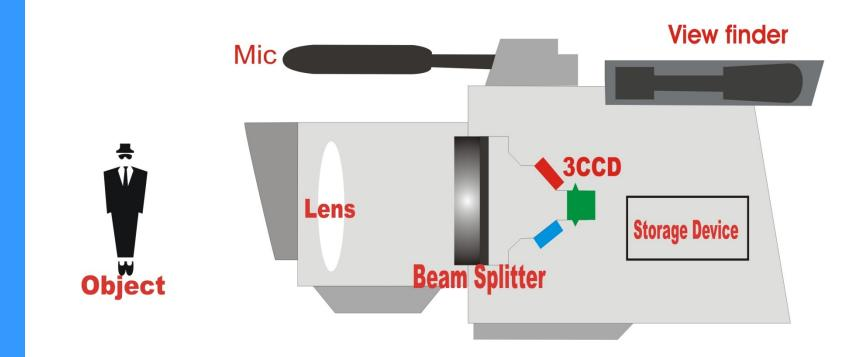
Types of Video Camera (As per use)

- Studio Camera
- Field Camera
- Prosumer Camera
- Sting Camera
- Drown Camera
- Infrared Camera
- DSLR Camera
- Spider Camera

INTERNAL PARTS OF CAMERA

- ✤ Lens
- ✤ Aperture
- Beam Splitter
- Imaging Device (CCD)
- View Finder
- Storage Device

GRAPHICAL REPRESENTATION



LENS

- It is a glass medium which gives proper direction to light rays.
- It determines what camera can see.
- It selects a certain field of view and produces a small optical image of object.



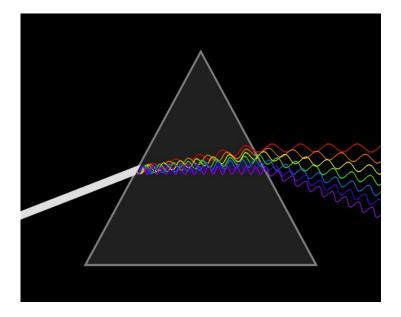
APERTURE

- Controls the amount of light
- Decide the depth of field
- Measure through F-stop
 Number



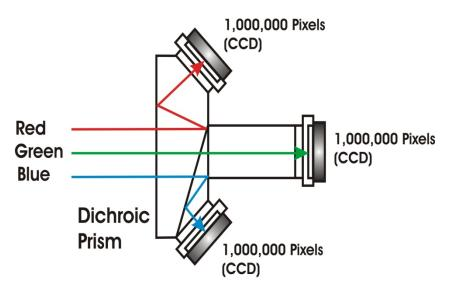
BEAM SPLITTER

- It contains various prism and filter.
- Prisms break up incident light into seven colours.
- Filters separate the white light into three primary colours namely Red, Green and Blue.



IMAGING DEVICE

- It is a transducer which converts light energy into electronic signals.
- It contain millions of image sensing elements called pixels.
- CCD and CMOS are widely used as imaging device.



VIEW FINDER

- There are two types of View Finder.
 - I Monochrome
 - Colour display (LCD)
- It presents the image what our camera lens see.
- Size varies according to their usage.



STORAGE DEVICES

- Various Types of Storage Device
 8mm DVC-PRO cassette
 - □ ¹⁄₂" Beta –SP tape format
 - Memory stick
 - D CD Rom

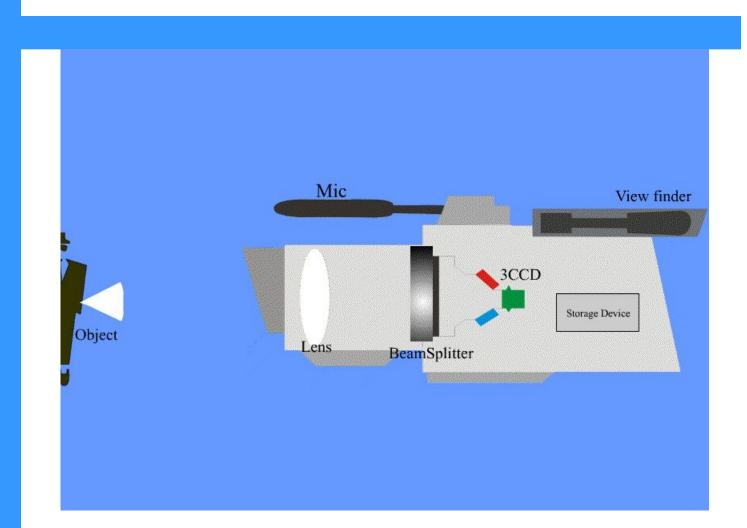








WORKING OF VIDEO CAMERA



EXTERNAL PARTS OF CAMERA



THANKS